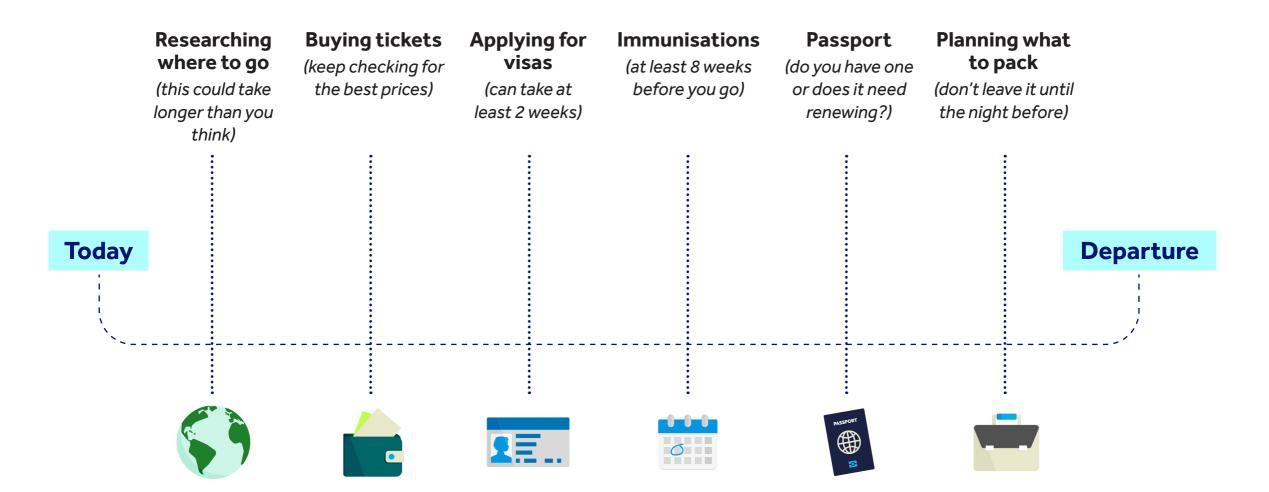


# The journey to your career

Age range: 11-16

BARCLAYS | LifeSkills

# Could we go on a journey across the world tomorrow?



#### BARCLAYS | LifeSkills

# Preparing for your journey to employment

How long do you have until your departure?



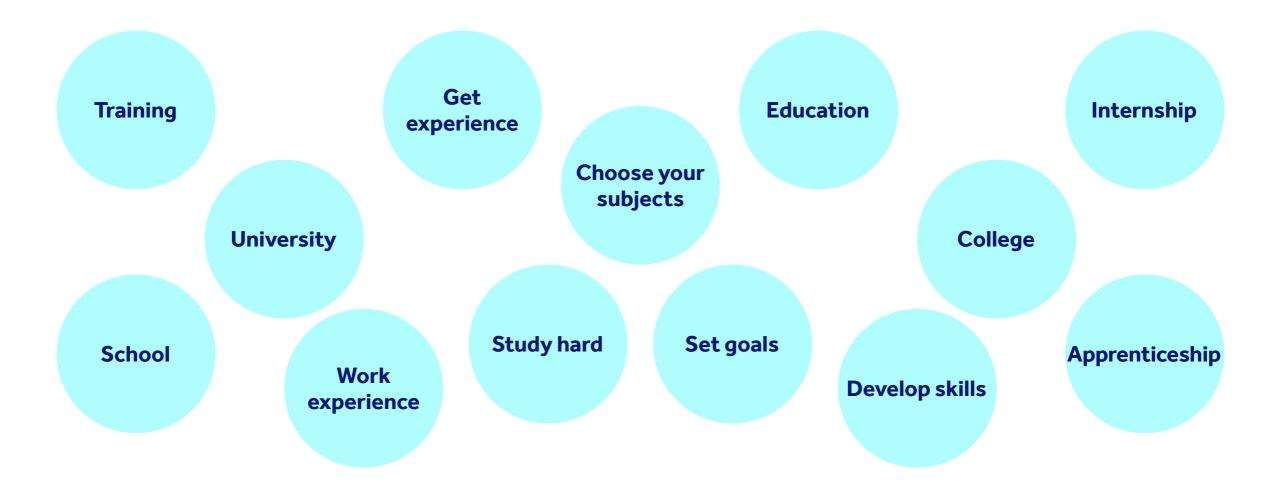
Start here



End here

BARCLAYS | LifeSkills

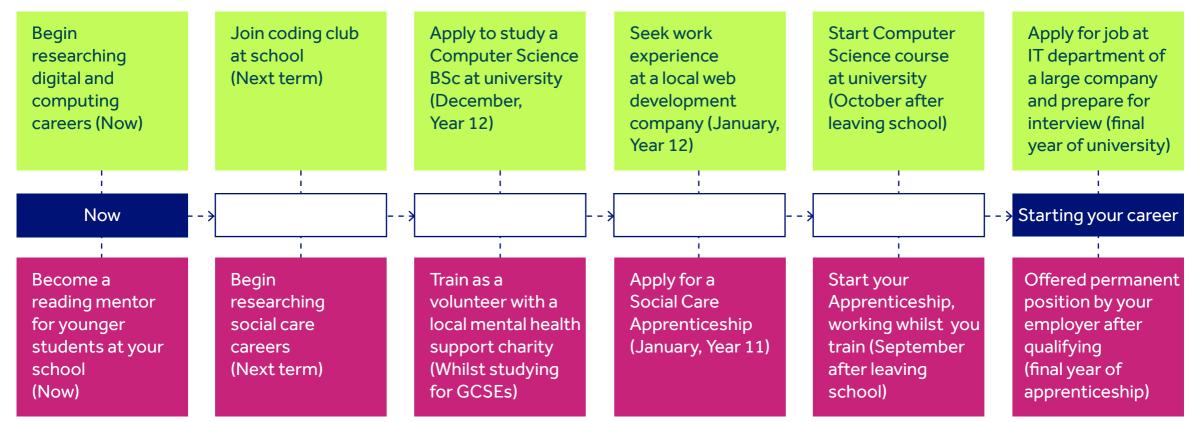
## How can you prepare to reach your destination?



#### BARCLAYS | LifeSkills

# Plan your journey

### Example 1: Entry level job at IT company

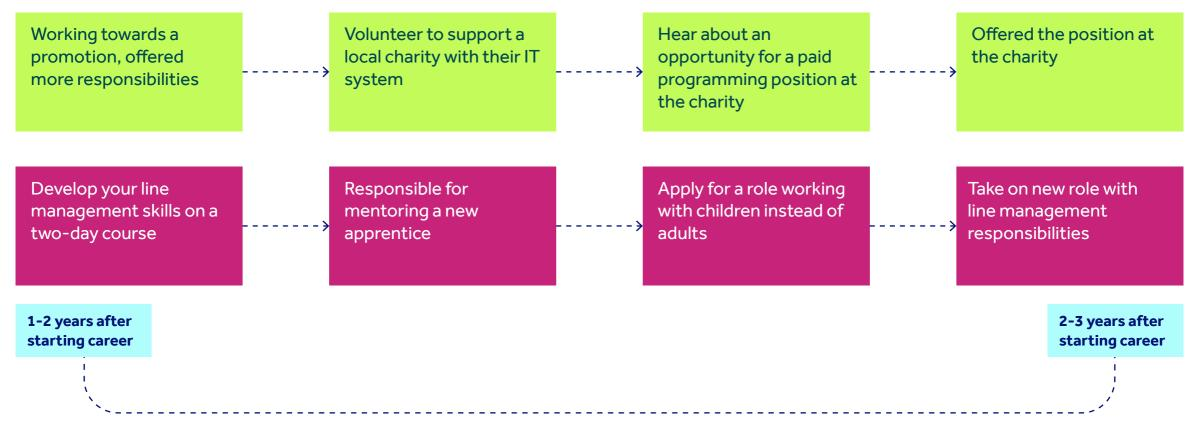


Example 2: Social worker apprenticeship

### BARCLAYS | LifeSkills

# The journey doesn't stop here

#### Example 1: Entry level job at IT company



Example 2: Social worker apprenticeship



# Summary: Your route to successful employment

The earlier you start planning for your journey to employment, the more options you'll have and the better prepared you'll be for each stage. Before you start your journey, you need to know:

- Where you want to go your destination
- What steps you need to take to get there
- How long you have for your preparation

#### Step 1:

#### Get to know yourself

This will help you find careers that match your strengths, interests and personality

#### Step 2:

# What choices or decisions will you need to make?

For example, what will you study, and where? Teachers, careers advisers, friends and parents can all help you, and you can find support and inspiration online

### Step 3:

What skills and experience do you need to make your next step?

Think about the different ways you can build the skills, knowledge and experience you'll need at each stage of the journey

## BARCLAYS | LifeSkills